MISP and Decaying of Indicators

PRIMER FOR INDICATOR SCORING IN MISP

TFAM CIRCL

INFO@CIRCL.LU

JULY 8, 2024



OUTLINE OF THE PRESENTATION

- Present the components used in MISP to expire IOCs
- Present the current state of Indicators life-cycle management in MISP

EXPIRING IOCS: WHY AND HOW?

INDICATORS LIFECYCLE - PROBLEM STATEMENT

- Sharing information about threats is crucial
- Organisations are sharing more and more

Contribution by unique organisation (Orgc.name) on MISPPriv:

| Date | Unique Org |
|---------|------------|
| 2013 | 17 |
| 2014 | 43 |
| 2015 | 82 |
| 2016 | 105 |
| 2017 | 118 |
| 2018 | 125 |
| 2019-10 | 135 |
| | |

```
{
    "distribution": [1, 2, 3]
}
```

INDICATORS LIFECYCLE - PROBLEM STATEMENT

- Various users and organisations can share data via MISP, multiple parties can be involved
 - ► Trust, data quality and relevance issues
 - Each user/organisation have different use-cases and interests
 - Conflicting interests: Operational security VS attribution
 - → Can be partially solved with *Taxonomies*

Indicators Lifecycle - Problem Statement

- Various users and organisations can share data via MISP, multiple parties can be involved
 - ► Trust, data quality and relevance issues
 - Each user/organisation have different use-cases and interests
 - Conflicting interests: Operational security VS attribution
 - → Can be partially solved with *Taxonomies*
- Attributes can be shared in large quantities (more than 12M on MISPPRIV - Sept. 2020)
 - Partial info about their **freshness** (Sightings)
 - Partial info about their validity (last_seen)
 - ightarrow Can be partially solved with our Data model

MISP's Decaying model combines the two

REQUIREMENTS TO ENJOY THE DECAYING FEATURE IN MISP

- Starting from MISP 2.4.116, the decaying feature is available
- Update decay models and enable some
- MISP Decaying strongly relies on Taxonomies and Sightings, don't forget to review their configuration

Note: The decaying feature has no impact on the information stored in MISP, it's just an **overlay** to be used in the user-interface and API

SIGHTINGS - REFRESHER (1)

Sightings add a temporal context to indicators.

- Sightings can be used to represent that you saw the IoC
- lacktriangle Usecase: Continuous feedback loop MISP \leftrightarrow IDS

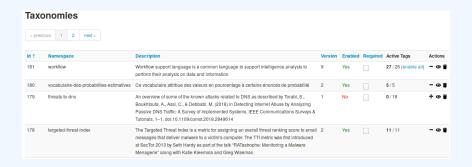


SIGHTINGS - REFRESHER (2)

Sightings add a **temporal context** to indicators.

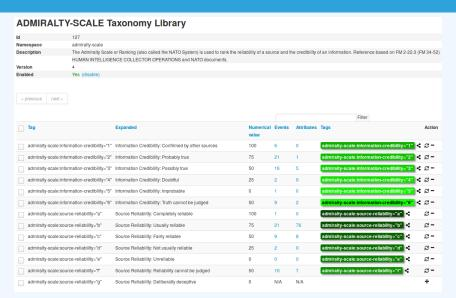
- Sightings give more credibility/visibility to indicators
- This information can be used to **prioritise and decay** indicators

TAXONOMIES - REFRESHER (1)



- Taxonomies are a simple way to attach a classification to an Event or an Attribute
- Classification must be globally used to be efficient (or agreed on beforehand)

TAXONOMIES - REFRESHER (2)



→ Cherry-pick allowed Tags

TAXONOMIES - REFRESHER (3)

- Some taxonomies have a numerical_value
- Allows concepts to be used in an mathematical expression
 - \rightarrow Can be used to prioritise IoCs

admirality-scale taxonomy¹

| Description | Value |
|------------------------------|-------|
| Completely reliable | 100 |
| Usually reliable | 75 |
| Fairly reliable | 50 |
| Not usually reliable | 25 |
| Unreliable | 0 |
| Reliability cannot be judged | 50 |
| Deliberatly deceptive | 0 |

| Description | Value |
|----------------------------|-------|
| Confirmed by other sources | 100 |
| Probably true | 75 |
| Possibly true | 50 |
| Doubtful | 25 |
| Improbable | 0 |
| Truth cannot be judged | 50 |

https://github.com/MISP/misp-taxonomies/blob/master/ admiralty-scale/machinetag.json

TAXONOMIES - REFRESHER (3)

admirality-scale taxonomy²

| Description | Value |
|------------------------------|-------|
| Completely reliable | 100 |
| Usually reliable | 75 |
| Fairly reliable | 50 |
| Not usually reliable | 25 |
| Unreliable | 0 |
| Reliability cannot be judged | 50 ? |
| Deliberatly deceptive | 0? |

| Description | Value |
|----------------------------|-------|
| Confirmed by other sources | 100 |
| Probably true | 75 |
| Possibly true | 50 |
| Doubtful | 25 |
| Improbable | 0 |
| Truth cannot be judged | 50 ? |

\rightarrow Users can override tag numerical_value

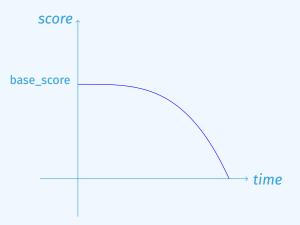
²https://github.com/MISP/misp-taxonomies/blob/master/ admiralty-scale/machinetag.json

Scoring Indicators: Our solution

- base_score(Attribute, Model)
 - ► Initial score of the *Attribute* only considering the context (*Attribute's type, Tags*)

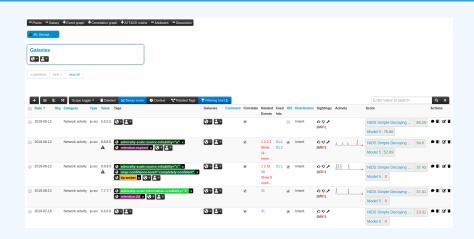
- decay(Model, time)
 - Function composed of the lifetime and decay speed
 - ► Decreases the base_score over time

SCORING INDICATORS: OUR SOLUTION



CURRENT IMPLEMENTATION IN MISP

IMPLEMENTATION IN MISP: Event/view



- Decay score toggle button
 - ► Shows Score for each Models associated to the Attribute type

IMPLEMENTATION IN MISP: API RESULT

/attributes/restSearch

```
"Attribute": [
2
       "category": "Network activity",
       "type": "ip-src",
       "to_ids": true,
       "timestamp": "1565703507",
       [...]
7
       "value": "8.8.8.8",
8
      "decay score": [
10
           "score": 54.475223849544456,
11
           "decayed": false,
12
           "DecayingModel": {
13
             "id": "85",
14
             "name": "NIDS Simple Decaying Model"
15
16
17
18
```

IMPLEMENTATION IN MISP: OBJECTIVES

- Automatic scoring based on default values
- **User-friendly UI** to manually set *Model* configuration (lifetime, decay, etc.)
- **Simulation** tool
- Interaction through the API
- Opportunity to create your own formula or algorithm

IMPLEMENTATION IN MISP: MODELS DEFINITION

$$\Rightarrow$$
 score = base_score $\cdot \left(1 - \left(\frac{t}{\tau}\right)^{\frac{1}{\delta}}\right)$

Models are an instanciation of the formula with configurable parameters:

- Parameters: lifetime, decay_rate, threshold
- base_score computation
- default base_score
- associate Attribute types
- formula
- creator organisation

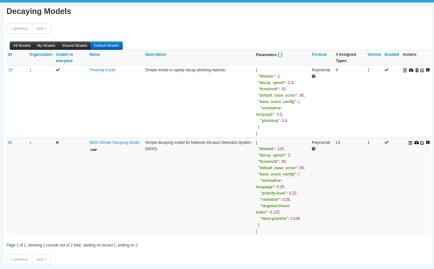
IMPLEMENTATION IN MISP: MODELS TYPES

Two types of model are available

- **Default Models**: Created and shared by the community. Coming from misp-decaying-models repository³.
 - → Not editable
- Organisation Models: Created by a user on MISP
 - Can be hidden or shared to other organisation
 - → Editable

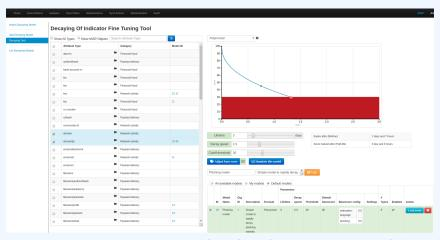
³https://github.com/MISP/misp-decaying-models.git

IMPLEMENTATION IN MISP: INDEX



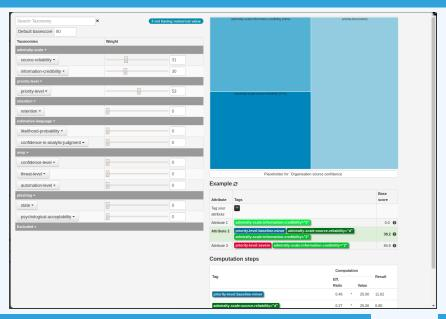
Standard CRUD operations: View, update, add, create, delete, enable, export, import

IMPLEMENTATION IN MISP: FINE TUNING TOOL



Configure models: Create, modify, visualise, perform mapping

Implementation in MISP: base_score tool



IMPLEMENTATION IN MISP: SIMULATION TOOL



Simulate decay on Attributes with different Models

IMPLEMENTATION IN MISP: API QUERY BODY

/attributes/restSearch

```
"includeDecayScore": 1,
"includeFullModel": 0,
"excludeDecayed": 0,
"decayingModel": [85],
"modelOverrides": {
    "threshold": 30
}
"score": 30,
```

CREATING A NEW DECAY ALGORITHM

```
<?php
include_once 'Base.php';
3
  class Polynomial extends DecayingModelBase
5
       public const DESCRIPTION = 'The description of your new
       decaying algorithm':
7
       public function computeScore($model, $attribute, $base_score,
8
       $elapsed_time)
          // algorithm returning a numerical score
10
11
12
       public function isDecayed($model, $attribute, $score)
13
14
           // algorithm returning a boolean stating
15
           // if the attribute is expired or not
16
17
18
19
20
```

DECAYING MODELS 2.0

- Improved support of Sightings
 - ► False positive *Sightings* should somehow reduce the score
 - Expiration Sightings should mark the attribute as decayed
- Potential *Model* improvements
 - ► Instead of resetting the score to base_score once a Sighting is set, the score should be increased additively (based on a defined coefficient); thus **prioritizing surges** rather than infrequent Sightings
 - ► Take into account related *Tags* or *Correlations* when computing score
- Increase Taxonomy coverage
 - Users should be able to manually override the numerical value of Tags