Mapping investigations and cases IN MISP

E.205

CIRCL COMPUTER INCIDENT RESPONSE CENTER LUXEMBOURG

MISP PROJECT https://www.misp-project.org/

OCTOBER 27, 2022 - VO.7





Mapping investigations and cases in MISP

MAPPING INVESTIGATIONS AND CASES



OBJECTIVES OF THIS MODULE

- Recap on MISP data model and distribution levels
- Data from cases to be structured and encoded:
 - ► **Network indicators**: ip, domain, url, ...
 - Files and binaries: non-malicious / malicious payload
 - ► Emails: content, header, attachment, ...
 - ► Web: URL, cookies, x509
 - ► **Cryptographic materials**: public / private key, certificate
 - ► Infrastructure and devices
 - ► **Financial fraud**: bank-account, phone-number, btc
 - ▶ **Person**: name, online accounts, passport, visa
 - ► **Support tools**: yara, detection/remediation scripts
 - ► **Vulnerabilities**: cve
 - **External analysis**: Reports, blogpost, ransome notes
- Relationships and timeliness
- Enrichments via module and correlation
- Preparing data for sharing with other LE partners, CSIRT, SOC

Mapping investigations and cases in MISP

-Objectives of this module

CTIVES OF THIS MODU

- Recap on MISP data model and distribution levels
 - Network indicators: 1p, domain, url, ...
 Files and binaries: non-malicious / malicious payloa
 Finally content, boadon, attachment
- ➤ Web: URL, cookies, x509
 ➤ Cryptographic materials: public / private key, certifi
- Infrastructure and devices
 Financial fraud: bank-account, phone-number, btc
 Person: name, online accounts, passport, visa
- ➤ Support tools: yara, detection/remediation script
 ➤ Vulnerabilities: cve
- ► External analysis: Reports, blogpost, ransome not ■ Relationships and timeliness
- Relationships and timeliness
 Enrichments via module and correlation
- Enrichments via module and correlation
 - paring data for sharing with other LE partners, CSIRT,

MISP DATA MODEL AND DISTRIBUTION LEVELS

Mapping investigations and cases in MISP

MISP Data model and distribution levels

MISP DATA MODEL AND DISTRIBUTION LEVELS



Encapsulations for contextually linked information.

Purpose: Group datapoints and context together. Acting as an envelop, it allows setting distribution and sharing rules for itself and its children.

Usecase: Encode incidents/events/reports/...

- ▶ events can contain other elements such as attributes, objects and eventreports.
- ► The distribution level and any context added on an event (such as taxonomies) are propagated to its underlying data.

Mapping investigations and cases in MISP —MISP Data model and distribution levels

-MISP Event

Exceptions for contextually linked information.

Purpose: Group datapoints and context tegether, Acting at an amologi, it allows setting distribution and sharing rules for itself and its children.

Useaces: Encode incidents/events/reports/...

• events can contain other elements such as attributes, objects and eventreports.

-MISP Attribute

Attribute



Basic building block to share information.

Purpose: Individual data point. Can be an indicator or supporting data.

Usecase: Domain, IP, link, sha1, attachment, ...

- ▶ attributes cannot be duplicated inside the same event and can have sightings.
- ► The difference between an indicator or supporting data is usualy indicated by the state of the attribute's to_ids flag.

MISP OBJECT

🙈 MISP Object



Advanced building block providing attribute compositions via templates.

Purpose: Groups attributes that are intrinsically linked together.

Usecase: File, person, credit-card, x509, device, ...

- ▶ objects have their attribute compositions described in their respective template. They are instanciated with attributes and can reference other attributes or objects.
- ► MISP is not required to know the template to save and display the object. However, *edits* will not be possible as the template to validate against is unknown.

Mapping investigations and cases in MISP —MISP Data model and distribution levels

-MISP Object

OBJECT

Advanced building block providing attribute compositemplates.

Purpose: Groups attributes that are intrinsically lit gether.

ctive template. They are instanciated with attributes are ference other attributes or objects. SP is not required to know the template to save and di the object. However, edits will not be possible as the ter to validate against is unknown.

MISP RELATIONSHIPS (AKA OBJECT REFERENCE)

2022-10-27 -

Mapping investigations and cases in MISP

—MISP Data model and distribution levels

-MISP Relationships (aka object reference)

Object Interace

articlescripts between individual building blocks.

Improved Allows to covar individual building blocks are come on MSP or be set freely.

➢ Object Reference

ightharpoonup

Relationships between individual building blocks.

Purpose: Allows to create relationships between entities, thus creating a graph where they are the edges and entities are the nodes.

Usecase: Represent behaviours, similarities, affiliation, ...

► references can have a textual relationship which can come from MISP or be set freely.

MISP EVENT REPORT



Mapping investigations and cases in MISP

MISP Data model and distribution levels

-MISP Event report



Event Report



Advanced building block containing formated text.

Purpose: Supporting data point to describe events or processes.

Usecase: Encode reports, provide more information about the event, ...

► Event reports are markdown-aware and include a special syntax to reference data points or context.

GENERAL RULE OF THUMB

Which structure should be used when encoding data?

■ Attribute vs Object

- ► If the value is contextually linked to another element or is a subpart of a higher concept, an **object** should be used
- ► If the value is part of a large list of atomic data, an **attribute** should be used

■ Annotation Object vs Event Report

- If it is possible to encode the text (raw text or markdown), an **event report** is prefered
- ► If the text is written in a specific format (e.g pdf, docx), an annotation object should be used

Mapping investigations and cases in MISP -MISP Data model and distribution levels

-General rule of thumb

- Attribute vs Object

subpart of a higher concept, an object should be used

m Annotation Object vs Event Report

annotation object should be used

Case: A victim was asked to transfer money to a novice scammer

Chronology - 2022-03-24

11:42:43 UTC+o: Scammer called the victim pretending to be a microsoft employee

11:47:27 UTC+o: Scammer convinced the victim to be helped via remote desktop assistance

12:06:32 UTC+o: Scammer downloaded the binary on the victim's computer

12:08:18 UTC+o: Scammer installed the binary on the victim's computer

12:17:51 UTC+o: Scammer asked the victim to transfer money on a bank account for the help he provided

12:25:04 UTC+0: Victim executed the money transfer **2022-03-25 08:39:21 UTC+0**: Victim contacted police

Mapping investigations and cases in MISP

—Case study 1: Scam call

-Case study 1: Scam call

2022

SE STUDY 1: SCAM CAL

Case: A victim was asked to transfer money to a no

Chronology - 2022-03-24 1142-43 UTC+0: Scammer called the victim pretending to be microsoft employee 1142-27 UTC+0: Scammer convinced the victim to be helped

via remote desistop assistance 12:06;2 UTC+o: Scammer downloaded the binary on the victim's computer 12:08:18 UTC+o: Scammer installed the binary on the vic computer

computer (**o. Scammer asked the victim to transfer mor on a bank account for the help he provided 122504 UTG-0: Victim executed the money transfer 2022-073 0580421 UTG-0: Victim contacted police

Collected evidences

- ► RDP Log file
- ► Installed binary
- ► Victim's browser history
- ► Bank account statement
- ► Victim's phone call log

Data extracted from evidences

- ► Scammer's **ip address**
- ► Potentially malicious binary
- ▶ URL (and domain) from which the binary was downloaded
- ► Scammer's bank account and phone number
- Scammer's full name and nationality

Mapping investigations and cases in MISP -Case study 1: Scam call -Case study 1: Scam call

Extracted values

- **194.78.89.250**
 - ip-address from log file
- ▶ bin.exe
 - downloaded binary
- https://zdgyot.ugicok.ru/assets/bin.exe
 - download URL
- ► GB 29 NWBK 601613 31926819
 - IBAN number
 - Swift: NWBK, Account number: 31926819, Currency: GBP
- +12243359185
 - phone number
- ► Wallace Breen is from GB
 - name and nationality

Mapping investigations and cases in MISP -Case study 1: Scam call -Case study 1: Scam call

1. We are dealing with fake values

► 194.78.89.250 ► bin.exe

https://zdgyot.ugicok.ru/assets/bin.exe

► GB 29 NWBK 601613 31926819

name and nationality

► Wallace Breen is from GB

Tasks

- 1. Create an new event to be shared with **all**
- 2. Encode binary to be shared with CSIRT
- 3. Encode ip address to be shared with both ISP and CSIRT
- 4. Encode domain and url to be shared with both ISP and **CSIRT**
- 5. Encode bank account to be shared with **Financial sector**
- 6. Encode phone number to be shared with **Telecomunication** sector
- 7. Encode full name and nationality to be shared with **LEA** only
- 8. Add relationships to recreate the events
- 9. Add time component to recreate the chronology
- 10. Perform enrichments on the binary, and other attribute
- 11. Add contextualization
- 12. Create a small write-up as an event report
- 13. Review the distribution level and publish

Mapping investigations and cases in MISP Case study 1: Scam call

-Case study 1: Scam call

- 3. Encode in address to be shared with both ISP and CSI
- 4. Encode domain and url to be shared with both ISP and

CASE STUDY 1: SCAM CALL CREATING THE EVENT IN MISP

Date 2022-03-24 All communities Analysis 1 Threat Level 6 Low Completed Event Info Successful Scam call involving money transfer Extends Event Event UUID or ID. Leave blank if not applicable. Submit

Mapping investigations and cases in MISP

—Case study 1: Scam call

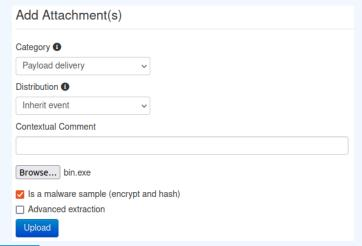
—Case study 1: Scam call

— Creating the

event in MISP



- ► ADDING THE BINARY AS ATTACHMENT
- Pick the Payload Delivery category
- Check Is a malware sample



Mapping investigations and cases in MISP

Case study 1: Scam call

Case study 1: Scam call

Adding the binary as attachment

► Adding the binary

- ► ENCODE THE IP ADDRESS
- Encode the IP address of the scammer with an attribute
- Pick the Payload Installation category and ip-src type
- Check the For Intrusion Detection System
- Add a contextual comment such as
 - ► IP address of the scammer collected from the RDP log file



Mapping investigations and cases in MISP

Case study 1: Scam call

Case study 1: Scam call

Encode the IP

address

Cossum call

Encode the IP



► ENCODE THE DOMAIN/URL USED TO DOWNLOAD THE BINARY

- As these two attributes are contextually linked between each others, we should use an URL object
- Add a contextual comment such as
 - ▶ URL used by the scammer to download the binary
- Include at least: url, domain and ressource path

Mapping investigations and cases in MISP

Case study 1: Scam call

Case study 1: Scam call

Case study 1: Scam call

Description in MISP

Encode the domain/URL used to download the binary

CASE STUDY 1: SCAM CALL

► ENCODE THE DOMAIN/URL USED TO DOWNLOAD THE BINARY

- As these two attributes are contextually linked between ex others, we should use an URL object
- ► URL used by the scammer to download the binar m include at least url domain and ressource path

Object pre-save review

Make sure that the below Object reflects your expectation before submitting it.

Name url

Template version 9

Meta-category network

Distribution Inherit event

Comment URL used by the scammer to download the binary

First seen 2022-03-24T12:06:32.000000-00:00

Attribute	Category	Туре	Value	To IDS
url	Network activity	url	https://zdgyot.ugic0k.ru/assets/bin.exe	Yes
domain	Network activity	domain	zdgyot.ugic0k.ru	Yes
domain_without_tld	Other	text	zdgyot.ugic0k	No
resource_path	Other	text	/assets/bin.exe	No
scheme	Other	text	https	No
tld	Other	text	ru	No

Update object Back to review Cancel

Last seen

Mapping investigations and cases in MISP —Case study 1: Scam call

-Case study 1: Scam call

2022-



► ENCODE THE BANK ACCOUNT

- As these 4 attributes are contextually linked between each others, we should use an bank-account object
- Add a contextual comment such as
 - Bank account that received the money. Supposed to belong to the scammer
- Include at least: iban, swift, account and currency code

Mapping investigations and cases in MISP -Case study 1: Scam call others we should use an bank-account objec--Case study 1: Scam call account ► Encode the bank

Object pre-save review

Make sure that the below Object reflects your expectation before submitting it.

bank-account Template version

financial

Distribution Inherit event

Comment Bank account that received the money. Supposed to belong to the scammer

First seen

Meta-category

Last seen

Attribute	Category	Туре	Value	To IDS
iban	Financial fraud	iban	GB29NWBK60161331926819	Yes
swift	Financial fraud	bic	NWBK	Yes
account	Financial fraud	bank-account-nr	31926819	Yes
currency-code	Other	text	GBP	No

Back to review

Cancel

Mapping investigations and cases in MISP -Case study 1: Scam call

-Case study 1: Scam call



► ENCODE THE PHONE NUMBER

- Pick the Financial Fraud category and phone-number type
- Add a contextual comment such as
 - ▶ Phone number used by the scammer to call the victim
- Check For Intrusion Detection System



Mapping investigations and cases in MISP

Case study 1: Scam call

Case study 1: Scam call

► Encode the phone number



► ENCODE THE FULL NAME AND NATIONALITY

■ As these attributes are contextually linked between each others, we should use a person *object*

- Add a contextual comment such as
 - ▶ Name of the scammer given to the victim
- Include at least: full-name, nationality and role

Mapping investigations and cases in MISP

—Case study 1: Scam call

—Case study 1: Scam call

name and nationality

► Encode the full

ASE STUDY 1: SCAM CALL

• ENCODE THE FULL NAME AND NATIONALITY

a As these attributes are contextually linked betwee others, we should use a person object

► Name of the scammer given to the victim

Object pre-save review

Make sure that the below Object reflects your expectation before submitting it.

Name person Template version 16 misc Meta-category Distribution Inherit event Comment Name of the scammer given to the victim. Name confirmed to be the owner of the bank account and phone number First seen

Attribute Category Type Value To IDS last-name Person last-name Breen No full-name Person full-name Wallace Breen No first-name Person first-name Wallace No role Other text Accused No gender Person gender Male No Person British No

nationality

Update object

nationality

Last seen

Back to review

Cancel

Mapping investigations and cases in MISP -Case study 1: Scam call

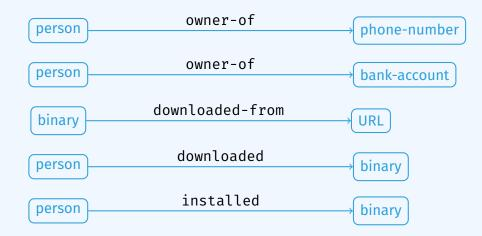
-Case study 1: Scam call

2022-



CASE STUDY 1: SCAM CALL • Creating relationships

Add (at least) these relationships to recreate the story



Mapping investigations and cases in MISP

Case study 1: Scam call

Case.study 1: Scam call

Case.study 1: Scam call

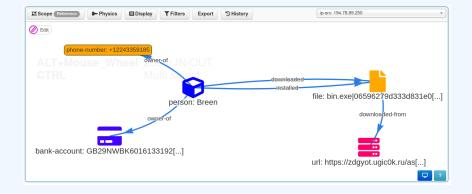
Case.study 1: Scam call

Case.study 1: Scam call

Investigations and cases in MISP

Case in MI

► CREATING RELATIONSHIPS



Mapping investigations and cases in MISP

Case study 1: Scam call

Case study 1: Scam call

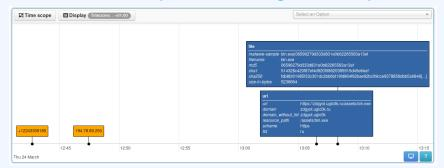
Creating relationships



► ADDING TIME COMPONENT

The time component is useful to recreate the chronology

■ Main focus is the Cyber Threat Intelligence (CTI) aspect



Mapping investigations and cases in MISP

— Case study 1: Scam call

—Case study 1: Scam call ► Adding time component



- 1. The time can be added by giving a value to the 'first-seen' and 'last-seen' on an Attribute or Object
- 2. It can also be done by drag-and-drop using the timeline directly

- ► PERFORM ENRICHMENTS
- Scammer IP address to get its location
- Binary to check if it's an existing (and malicious) application

Mmdb Lookup:	v
Object: geolocation	
country	Belgium
countrycode	BE
latitude	50.8333
longitude	4
text	db_source: GeoOpen-Country. build_db: 2022-02-05 10:37:33. Latitude and longitude are country average.
Object: geolocation	
country	Belgium
countrycode	BE
latitude	50.8333
longitude	4
text	db_source: GeoOpen-Country-ASN. build_db: 2022-02-06 09:30:25. Latitude and longitude are country average
Object: asn	

Mapping investigations and cases in MISP —Case study 1: Scam call

—Case study 1: Scam call ► Perform enrichments

CASE STUDY 1 SCAN CALL

* Scanner in address to get its location

* Stanner in address to get its location

* Stan

′3

► CONTEXTUALIZING THE DATA WITH TAXONOMIES

- Note: Different country / sectors might use different nomemclature
- Suggestions for tagging with taxonomies:
 - circl:incident-classification="scam"
 - social-engineering-attack-vectors:non-technical="technical-expert"
 - social-engineering-attack-vectors:technical="vishing"
 - veris:action:hacking:vector="Desktop sharing"
 - veris:action:malware:vector="Direct install"
 - veris:action:social:variety="Scam"
 - veris:action:social:vector="Phone"
 - veris:actor:external:motive="Financial"
 - veris:impact:loss:rating="Minor"
 - veris:impact:loss:variety="Asset and fraud"
 - workflow:state="complete"
 - ▶ tlp:green

Mapping investigations and cases in MISP

Case study 1: Scam call

Case study 1: Scam call
the data with Taxonomies

Contextualizing

SE STUDY 1: SCAM CALL
CONTEXTUALIZING THE DATA WITH TAXONOMIES

ALIZING THE DATA WITH TAXONOMIES

nclature stions for tagging with taxonomies:

circlincident-classification-"scam"

sent-equering-stan-entenome-industr-industr-equery
sent-equering-stan-entenome-industr-industr-equery
sent-equering-stan-entenome-industr-industrvoris-action-inacking-voctor-"Desktop sharing
voris-action-inacking-voctor-"Direct install"

> veris:action:malware:vector="Direct ins
 veris:action:social:veriety="Scam"
> veris:action:social:vector="Phone"
> veris:actor:sexternal:motive="Financial"
> veris:impact:loss:variety="Asset and fr
 veris:impact:loss:variety="Asset and fr

➤ workflow:state="complete"
➤ tlp:green

► CONTEXTUALIZING THE DATA WITH *TAXONOMIES*

Mapping investigations and cases in MISP

Case study 1: Scam call

Case study 1: Scam call
the data with Taxonomies

Contextualizing



► CONTEXTUALIZING THE DATA WITH GALAXY CLUSTERS

- Note: Different country / sectors might use different nomemclature
- Suggestions for tagging with Galaxies Clusters:
 - ► MITRE Att&ck Pattern

Galaxies Attack Pattern Q Mapping investigations and cases in MISP -Case study 1: Scam call MITRE AttSck Pattern -Case study 1: Scam call ► Contextualizing the data with *Galaxy Clusters* @ Phishing - T1566 Q.III B @ User Execution - T1204 Q ≡ €

► MITIGATIONS AND DETECTION

Thanks to the MITRE Att&ck contextualization, we can derive preventive measures from their catalogue

- Mitigations
 - Antivirus
 - ► Behavior Prevention on Endpoint
 - ► Execution Prevention
 - ► Network Intrusion Prevention
 - ► Restrict Web-Based Content
 - ► Software Configuration
 - User Training
- Detection
 - Application Log
 - Container
 - ► File
 - ► Network Traffic
 - Process

Mapping investigations and cases in MISP -Case study 1: Scam call Mitigations 2022 Case study 1: Scam call Detection ► Mitigations and

► WRITE-UP WITH AN EVENT REPORT

- Create the *event report* with a concise name
- Example: Executive summary of the case
 - Leave its content empty as it can be edited with more ease in the editor afterward
- Write a summary with
 - Quick chronology
 - ► Written explanation of the steps tooks by the scammer
 - ▶ Reference to existing attributes or objects whenever possible
 - The special syntax is: @[scope]{uuid}

Mapping investigations and cases in MISP Case study 1: Scam call Create the event report with a concise name # Example: Executive summary of the case -Case study 1: Scam call event report ► Write-up with an

► WRITE-UP WITH AN EVENT REPORT



Mapping investigations and cases in MISP

Case study 1: Scam call

Case study 1: Scam call

Write-up with an event report

CASE STUDY IS SCAN CALL

** NUTS of the Not sort factors

Executive assuming of this case

**Technique used

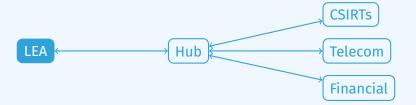
Technique used

**Technique u

► REVIEW THE DISTRIBUTION LEVEL AND PUBLISH

In our case, we consider the following MISP network topology

- The current instance is owned and managed by a LEA
- The current instance is connected to a central MISP instance acting as a "Hub"
- The "Hub" is connected to various other MISP instances such as other LEAs, CSIRTs, Financial and telecom institutions



Mapping investigations and cases in MISP Case study 1: Scam call Case.study 1: Scam call Review the distribution level and publish

► REVIEW THE DISTRIBUTION LEVEL AND PUBLISH

■ binary file: All communities

■ person: **LEA Sharing group**

■ geolocation: **LEA Sharing group**

■ ip: LEA Sharing group

► The IP might be reassigned

phone

► If part of a telco sharing group **Telco Sharing group**

► Connected communities otherwise

■ bank account

► If part of a financial sharing group **Financial Sharing group**

► Connected communities otherwise

 \rightarrow Publish the event!

Mapping investigations and cases in MISP

└─Case study 1: Scam call

m binary file All communities
m persons LEA Sharing group
m good location LEA Sharing group

b The Penight be reassigned
phone
phone
price of a stock staring group teles Sharing group
to stock the phone
person phone
person price of a stock staring group teles Sharing group
to sharing group

-Case study 1: Scam call Review the distribution level and publish

Mapping investigations and cases in MISP

Case: Ransomware infection via e-mail

Chronology - 2022-03-24

11:42:43 UTC+o: Email containing the ransomware from

supposedly Andrew Ryan

11:47:27 UTC+0: Email was read and its attachment opened

and executed

11:47:28 UTC+o: Malware add persistence

12:08:18 UTC+0: Malware successfully contacted the C2 to get

the PK

12:08:19 UTC+o: Malware saved the PK in the registry **12:25:04 UTC+o**: Malware began the encryption process **2022-03-25 08:39:21 UTC+o**: Victim contacted the police

Mapping investigations and cases in MISP — Case study 2: Ransomware

-Case study 2: Ransomware

CASE STORT E. TORTSONWARE

Case: Ransomware infection via e-mail Chronology - 2022-03-24 11:42:43 UTC+0: Email containing the ransomware

supposedly Andrew Byan
supposedly Andrew Byan
supposedly Andrew Byan
supposedly Andrew Byan
supposed Button: Malware add persistence
supposed Button: Malware successfully contacted the Ca
the DK

12:06:18 UTC+0: Malware successfully contacted the C2 to the PK 12:08:19 UTC+0: Malware saved the PK in the registry 12:35:04 UTC+0: Malware began the encryption process 20:20-03-05 08:39:21 UTC+0: Victim contacted the police

Splash message from the Ransomware



Mapping investigations and cases in MISP

—Case study 2: Ransomware

—Case study 2: Ransomware

2022



Collected evidences

- ► E-mail received by the victim
- ► E-mail attachment of the ransomware as an .exe payload
- ► Windows registry
- ► Ransomware's public key (PK)
- Captured network traffic
- Message displayed by the ransomware

Data extracted from evidences

- Original e-mail
- ► The actual ransomware **binary**
- ► **Registry Keys** for persistence and configuration
- ► **Public Key** used for encryption
- ► C&C server **ip address** used to generate the Private Key (SK)
- ► The **bitcoin address** on which the ransom should be paid
- ► The **person**, impersonated or fake that sent the email

Mapping investigations and cases in MISP Case study 2: Ransomware

-Case study 2: Ransomware

Collected evidences

hard copy format.

```
Subject: 4829-2375
From: "Andrew Ryan" <Andrew Ryan@rindustries.rp>
Please see the attached Iolta report for 4829-2375.
We received a check request in the amount of $19,637.28 for the above referenced file.
     However, the attached report refects a $0 balance. At your earliest convenience,
     please advise how this request is to be funded.
Thanks.
Andrew Rvan *
Accounts Payable
Rvan Industries
42, Central Control Hephaestus - Rapture
www.rindustries.rp
*Not licensed to practise law.
This communication contains information that is intended only for the recipient named and
      may be privileged, confidential, subject to the attorney-client privilege, and/or
     exempt from disclosure under applicable law. If you are not the intended recipient
     or agent responsible for delivering this communication to the intended recipient,
     you are hereby notified that you have received this communication in error, and
     that any review, disclosure, dissemination, distribution, use, or copying of this
```

communication is STRICTLY PROHIBITED. If you have received this communication in

1-972-643-6600 and destroy the material in its entirety, whether in electronic or

error, please notify us immediately by telephone at 1-800-766-7751 or

Mapping investigations and cases in MISP —Case study 2: Ransomware

-Case study 2: Ransomware

bel directed in practice (as.,). So considerably the the conjugate same of the confusion content interactions (the its blooder andy the the conjugate same of every how discharge under applicable for the general confusion confusion and applicable conjugate conjugate

excited a shock request in the amount of \$19,433.36 for the above referenced fit Homese, the attached report refer to a \$6 balance. At your earliest observations please above how this request is to be footed.

interet alle 205 rom: "Andrew Buss" såndrew Bussillrindustries, rom

1. We are dealing with fake values

Extracted values

- ► e-mail from previous slide
- cryptolocker.exe
 - Ransomware attached to the mail
- **81.177.170.166**
 - ip-address of a C2 server used to generate the SK
- ► HKCU\SOFTWARE\Microsoft\Windows\CurrentVersion\Run "CryptoLocker"
 - The registry key used for persistence
- ► HKCU\SOFTWARE\CryptoLocker VersionInfo
 - The registry key containing configuration data
- ► HKCU\SOFTWARE\CryptoLocker PublicKey
 - The registry key containing the RSA public key received from the C2 server
- ► 0x819C33AE
 - XOR key used to encode the configuration data

Mapping investigations and cases in MISP

Case study 2: Ransomware

Case study 2: Ransomware

Extracted values

> e-mail from previous dide

> cryptolocker axe

Reasonmers attached to the mail

> 81.177.170.166

p-address of a C server used to generate the

ip-address of a C2 server used to generate
 MCD/DEPMINUMinimativMinimativAccommission/Non *Cry

 The political bounded for positivations

■ The registry key containing configuration data

the C2 server

• 9x819C13AE

a now my used to encode the configuration to

1. We are dealing with fake values

MIGFMAGGCSqGS1b3DQEBAQUAA4GNADCBiQKBgQDaogllvHPytDAdUWZPk9aWXJ5G Lk9F+HzDajsqGXou8XmISwChbia/NC84QmBHTiyg4B1tqVjqk5X6yh6pcZuVw+GX oCrH5O5o2QoXVYzYYSEZQB36VHxwm7xTx21yOy2rSOQyOupQ6e7HMGtu7p7+RlWO D5UFPkv337plrEiUUwIDAQAB ----END PUBLIC KEY----

- ► The public key received from the C2 used to encrypt files
- 1KP72fBmh3XBRfuJDMn53APagM6iMRspCh
 - ► Bitcoin address on which to transfer the ransom
- Andrew Ryan, Andrew_Ryan@rindustries.rp
 - ► Accountant, Suspect & Victim & Originator
 - Person, e-mail, occupation and role

Mapping investigations and cases in MISP

Case study 2: Ransomware

Case study 2: Ransomware

CALL STUDY 2: RANSOMMARE

| Continue of the co

1. We are dealing with fake values

Tasks

- 1. Create an new event to be shared with all
- 2. Encode data to be shared
- 3. Add relationships to recreate the events
- 4. Add time component to recreate the chronology
- 5. Perform enrichments on the binary, and other attributes
- 6. Add contextualization
- 7. Create a small write-up as an event report
- 8. Review the distribution level and publish

Mapping investigations and cases in MISP -Case study 2: Ransomware 2022

-Case study 2: Ransomware

1. Create an new event to be shared with all

► CREATING THE EVENT IN MISP

Date	Distribution 1	
2022-03-24	All communities	~
Threat Level 1	Analysis 🚯	
Medium	Completed	~
Event Info		
CryptoLocker ransomware infection	n via e-mail	
Extends Event		
Event UUID or ID. Leave blank if no	ot applicable.	
Submit		

Mapping investigations and cases in MISP

Case study 2: Ransomware

Case study 2: Ransomware

Case study 2: Ransomware

► Creating the event in MISP

CASE STUDY 2: RANGOMWARE

Dev

Comman of center or a mid!

Dev

Comman of center or a mid!

Comman or a mid!

Comm

► ADD THE ORIGINAL E-MAIL

- As the email contains multiple contextually linked data points, we should use an Email object
- Add contextual comment such as:
 - ► Email received by the victim containing the ransomware
- Include at least: from, subject and body

Mapping investigations and cases in MISP

Case study 2: Ransomware

Case study 2: Ransomware

► Add the original e-mail

E STUDY 2: RANSOMWARE 50 THE ORIGINAL E-MAIL

- As the email contains multiple contextually linked data points, we should use an Email object
- Email received by the victim containing the ransomware
 Include at least from subject and body

Back to review

Cancel

► ADD THE ORIGINAL E-MAIL

Object pre-save review Make sure that the below Object reflects your expectation before submitting it Name email Template version 18 Meta-category network Distribution Inherit event Comment 2022-03-24T11:42:43 First seen Last seen To IDS 4829-2375 Andrew_Ryan@rindustries.rp Please see the attached lolta report for 4829-2375. We received a check request in the amount of \$19.637.28 for the above referenced file. However, the attached report refects a \$0 balance. At your earliest convenience, please advise how this request is to be funded. Thanks. Andrew_Ryan * Accounts Payable Ryan Industries 42, Central Control Hephaestus - Rapture www.rindustries.rp *Not licensed to practise law. This communication contains information that is intended only for the recipient named and may be privileged, confidential, subject to the attorney-client privilege, and/or exempt from disclosure under applicable law. If you are not the intended recipient or agent responsible for delivering this communication to the intended recipient, you are hereby notified that you have received this communication in error, and that any review, disclosure, dissemination, distribution, use, or copying of this communication is STRICTLY PROHIBITED. If you have received this communication in error, please notify us immediately by telephone at 1-800-766-7751 or 1-972-643-6600 and destroy the material in its entirety, whether in electronic or hard copy format

43 73

Mapping investigations and cases in MISP

Case study 2: Ransomware

Case study 2: Ransomware

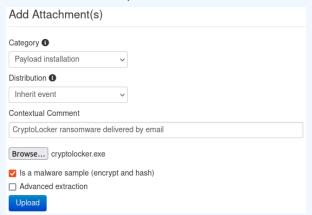
→ Add the original e-mail

2022

ASS STUDY 2: RANSOMWABE

AND THE CHIRCHARD AND T

- ► ADD THE RANSOMWARE BINARY AS ATTACHMENT
- Pick the Payload Delivery category
- Add contextual comment such as:
 - CryptoLocker ransomware delivered by email
- Check Is a malware sample



Mapping investigations and cases in MISP

Case study 2: Ransomware

Case study 2: Ransomware

Add the ransomware binary as attachment

Act STUDY: RANCOMMANE

Sick the Payload Dallvery integery

Cryttacker, rancomare dilivered by estall

Cryttacker, rancomare dilivered by estall

Cryttacker, rancomare

Cryttacker, rancom

- ► ENCODE THE C2'S IP ADDRESS
- Create an attribute and pick the Payload Installation category and ip-src type
- Check the For Intrusion Detection System
- Add a contextual comment such as
 - ► IP address of the scammer collected from the RDP log file



Mapping investigations and cases in MISP

Case study 2: Ransomware

Case study 2: Ransomware

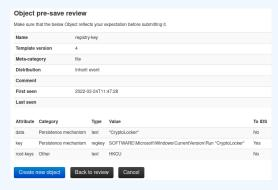
C2's IP address

► Encode the

DV.2 PARASONARAE

OCTIP Beases

- ► ENCODE THE REGISTRY KEYS USED FOR PERSISTENCE
- As the registry keys contains multiple contextually linked data points, we should use an registry-key object
- Add a contextual comment such as
 - ► The registry key used for persistence, making sure it gets run again after an OS reboot



46 73

Mapping investigations and cases in MISP

Case study 2: Ransomware

Case study 2: Ransomware. ► Encode the registry keys used for persistence

UNO-22 RANSONWARE

**RECEIVER YOUR OF REMODERACE

**REGISTRY TO BE OF RECEIVER

**REGISTRY TO BE OF RECEIVER

**REGISTRY TO BE OF REGISTRY TWO BY OF RECEIVER

**REGISTRY BY OF REGISTRY TWO BY OF REGISTRY BY OF REGIST

- ► ENCODE THE REGISTRY KEYS USED FOR STORING THE CONFIGURATION
- As the registry keys contains multiple contextually linked data points, we should use an registry-key object
- Add a contextual comment such as
 - Containing configuration data (C2 address, malware version and installation timestamp)

Object _I	pre-save re	eview							
Make sure to	hat the below Ob	ject reflects yo	our expect	ation before submitting it.					
Name		registry-key							
Template version 4									
Meta-categ	gory	file							
Distribution		Inherit ever	Inherit event						
Comment									
First seen		2022-03-24	T12:08:18	3.000000+00:00					
Last seen									
Attribute	Category		Type	Value	To IDS				
name	Persistence mechanism		text	VersionInfo	No				
key	Persistence mechanism		regkey	HKCU\SOFTWARE\CryptoLocker VersionInfo	Yes				
root-keys	Other		text	HKCU	No				
Update object Back to review Cancel									

-Case study 2: Ransomware ► Encode the registry keys used for storing the

Mapping investigations and cases in MISP

Case study 2: Ransomware

configuration

egity keys contains multiple constantly inhed hims, we should one registry-key by constantly constantly comment such as landing configuration data (Co address, and a constantly constantly constantly contains and constantly constantly contains and constantly constantly contains and constantly constantly contains and constantly contains and constantly contains and constantly contains and concertains and contains and concertains and certains and certains

- ► ENCODE THE REGISTRY KEYS USED FOR STORING THE PK
- As the registry keys contains multiple contextually linked data points, we should use an registry-key object
- Add a contextual comment such as
 - Contains the RSA public key received from the C2 used for encryption



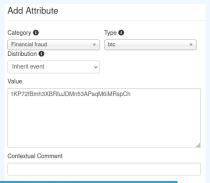
Mapping investigations and cases in MISP

—Case study 2: Ransomware

—Case study 2: Ransomware ► Encode the registry keys used for storing the PK



- ► ENCODE THE BITCOIN ADDRESS USED TO REVEIVE THE RANSOM
- Create an attribute and pick the Financial Fraud category and btc type
- Check the For Intrusion Detection System
- Add a contextual comment such as
 - ► Hardcoded address on which the ransom is asked to be transfered



Mapping investigations and cases in MISP

Case study 2: Ransomware

Case study 2: Ransomware

bitcoin address used to reveive the ransom



- ► ENCODE THE NAME AND ROLES OF THE PERSON
- As these attributes are contextually linked between each others, we should use a person object
- Add a contextual comment such as
 - ▶ Person from which the mail seems to originate
- Include at least: full-name, e-mail and roles



Back to review Cancel

Jpdate object

Mapping investigations and cases in MISP

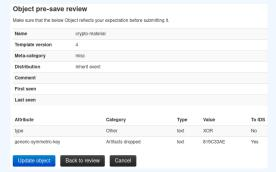
Case study 2: Ransomware

Case study 2: Ransomware ► Encode the name and roles of the person

E SUIDY 2 RANGOMWARE

WAS ARRESTED AND A PROPERTY OF THE PROPE

- ► ENCODE THE XOR KEY
- As these attributes are contextually linked between each others, we should use a crypto-material *object*
- Add a contextual comment such as
 - XOR key used to encode the malware's configuration in the registry
- Include at least: type and generic-symmetric-key



51 73

Mapping investigations and cases in MISP

Case study 2: Ransomware

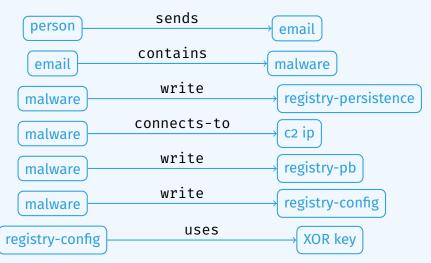
Case study 2: Ransomware

► Encode the



► CREATING RELATIONSHIPS

Add (at least) these relationships to recreate the story



Mapping investigations and cases in MISP

Case study 2: Ransomware

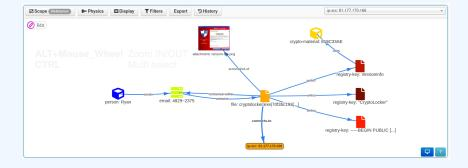
Case study 2: Ransomware

Case study 2: Ransomware

Feating

E STUDY 2 Creating rela	: RANSOMWARE	
(at least) the	ese relationships to rec	create the story
person	sends	email
email	contains	malware
malware	write	registry-persistence
malware	connects-to	— (ajp)
malware	write	registry-pb
malware	write	registry-config
	uses	(vne km)

► CREATING RELATIONSHIPS



Mapping investigations and cases in MISP

Case study 2: Ransomware

Case study 2: Ransomware

Creating
relationships



► ADDING TIME COMPONENT

The time component is useful to recreate the chronology

■ Main focus is the Cyber Threat Intelligence (CTI) aspect



Mapping investigations and cases in MISP

—Case study 2: Ransomware

Case study 2: Ransomware ► Adding time component



- 1. The time can be added by giving a value to the 'first-seen' and 'last-seen' on an Attribute or Object
- 2. It can also be done by drag-and-drop using the timeline directly

► PERFORM ENRICHMENTS

■ IP address to get its location

Mmdb Lookup:	⊗
Object: geolocation	
country	Russia
countrycode	RU
latitude	60
longitude	100
text	db_source: GeoOpen-Country. build_db: 2022-02-05 10:37:33. Latitude and longitude are country average.
Object: geolocation	
country	Russia
countrycode	RU
latitude	60
longitude	100
text	db_source: GeoOpen-Country-ASN. build_db: 2022-02-06 09:30:25. Latitude and longitude are country average.
Object: asn	
asn	8342

Mapping investigations and cases in MISP -Case study 2: Ransomware

country manely make latitude language

-Case study 2: Ransomware enrichments

► Perform

► PERFORM ENRICHMENTS

Btc Steroids:

■ Bitcoin wallet to view the transactions

Address: 1KP72fBmh3XBRfuJDMn53APagM6iMRspCh Balance: 0.0000000000 BTC (+54.9083000000 BTC / -54.9083000000 BTC) #40 19 Nov 2013 12:03:48 UTC -0.00020000 BTC 0.13 USD #39 15 Oct 2013 15:16:44 UTC -2.00000000 BTC 316.18 USD #39 15 Oct 2013 15:16:44 UTC -1.99950000 BTC 316:10 USD 227.72 EUR Sum: -3.99950000 BTC 632.28 USD 455.50 EUR #38 15 Oct 2013 02:12:02 UTC -2.00000000 BTC 316.18 USD 227.78 EUR #37 13 Oct 2013 21:03:42 UTC -2.00000000 BTC 295.06 USD #36 11 Oct 2013 21:23:33 UTC -2.00000000 BTC 280.20 USD 204.02 EUR #36 11 Oct 2013 21:23:33 UTC -2.00000000 BTC 280.20 USD 204.02 EUR Sum: -4.00000000 BTC 560.40 USD 408.04 EUR #35 08 Oct 2013 23:24:22 UTC -2.00000000 BTC 272.98 USD 199.28 EUR #35 08 Oct 2013 23:24:22 UTC -2.00000000 BTC 272.98 USD 199.28 EUR Sum: -4.00000000 BTC 545.96 USD 398.56 EUR #34 07 Oct 2013 08:26:25 UTC -2.00000000 BTC 271.60 USD #34 07 Oct 2013 08:26:25 UTC -2.00000000 BTC 271.60 USD #34 07 Oct 2013 08:26:25 UTC -2.00000000 BTC 271.60 USD #34 07 Oct 2013 08:26:25 UTC -2.00000000 BTC 271.60 USD 198.90 EUR Sum: -8.00000000 BTC 1086.40 USD 795.60 EUR

Mapping investigations and cases in MISP

Case study 2: Ransomware

Case study 2: Ransomware

Perform
enrichments

Case in MISP

Perform

► CONTEXTUALIZING THE DATA WITH TAXONOMIES

- Different country / sectors might use different nomemclature
- Suggestions of taxonomies for tagging:
 - adversary: adversary infrastructure
 - circl: Classification in Incident Response
 - enisa: ENISA structuring aid for information and threats
 - ► europol-*: Describe the type of events or incidents
 - ► maec-*: Malware Attribute Enumeration and Characterization
 - ▶ malware classification: Based on SANS malware 101
 - ► ms-caro-malware: Microsoft's Malware Type and Platform
 - ransomware: ransomware types and the elements
 - veris: Vocabulary for Event Recording and Incident Sharing
 - ► collaborative-intelligence: Support analysts
 - workflow: Support analysts
 - ► tlp: Traffic Light Protocol

Mapping investigations and cases in MISP Case study 2: Ransomware

Case study 2: Ransomware. Contextualizing the data with *Taxonomies*

■ Different country / sectors might use different nomemclatur

► CONTEXTUALIZING THE DATA WITH TAXONOMIES

Incident type

- circl:incident-classification="ransomware"
- enisa:nefarious-activity-abuse="ransomware"
- europol-incident:malware="infection"
- ▶ europol-incident:malware="c&c"
- ms-caro-malware:malware-type="Ransom"

Malware type

- malware_classification:malware-category="Ransomware"
- ransomware:type="crypto-ransomware"

Collaration and Sharing

- collaborative-intelligence:request="extracted-malware-config"
- workflow:state="complete"
- tlp:green

Mapping investigations and cases in MISP Case study 2: Ransomware b circl:incident-classification="ransonware" malware_classification:malware-category="Ransomware Case study.2: Ransomware. Contextualizing the data with *Taxonomies* ransomware:type="crypto-ransomware

- workflow:state="complete"
- ► tlp:green

► CONTEXTUALIZING THE DATA WITH TAXONOMIES

■ Infection vector

- europol-event:dissemination-malware-email
- maec-delivery-vectors:maec-delivery-vector="email-attachment"
- ransomware:infection="phishing-e=mails"

Adversary infrastructure

- adversary:infrastructure-type="c2"
- veris:action:malware:variety="C2"

Mapping investigations and cases in MISP

Case study 2: Ransomware

Case study 2: Ransomware.

Contextualizing the data with Taxonomies

E STUDY 2: RANSOMWARE CONTEXTUALIZING THE DATA WITH TAXONOMIES

- Infection vector
- europol-event:dissemination-malware-email
 man-dileny-enter-man-dileny-enter-mail-attaches
 ransomware:infection="phishing-e-mails"
- adversary:infrastructure-type="c2"
 veris:action:malware:variety="C2"

► CONTEXTUALIZING THE DATA WITH TAXONOMIES

Malware-specific information

- maec-malware-capabilities:maec-malware-capability="fraud"
- maec-malware-capabilities:maec-malware-capability="persistence"
- maec-malware-capabilities:maec-malware-capability="communicate-with-c2-server"
- maec-malware-capabilities:maec-malware-capability="compromise-data-availability"
- ransomware:element="ransomnote"
- ransomware:element="dropper"
- ransomware:complexity-level="file-restoration-possible-using-shadow-volume-copies"
- ransomware:complexity-level="file-restoration-possible-using-backups" ransomware:complexity-level=
 - "decryption-key-recovered-from-a-C&C-server-or-network-communications"
- ransomware:complexity-level="encryption-model-is-seemingly-flawless"
- ransomware:purpose="deployed-as-ransomware-extortion"
- ransomware:target="pc-workstation"
- ransomware:communication="dga-based"
- ransomware:malicious-action="asymmetric-key-encryption"

Mapping investigations and cases in MISP Case study 2: Ransomware

Case study.2: Ransomware. Contextualizing the data with *Taxonomies*

ransomware: communication="dea-based

► CONTEXTUALIZING THE DATA WITH *TAXONOMIES*

Tags



- Danger of over-classification
 - ► Make things cluttered and unreadable
 - ► Mixing classification scheme
 - ► Introduce a non-negligible overhead when using LIKE filters (e.g. tlp:%)

Mapping investigations and cases in MISP

Case study 2: Ransomware

Case study 2: Ransomware.

Contextualizing the data with Taxonomies



► CONTEXTUALIZING THE DATA WITH *TAXONOMIES*



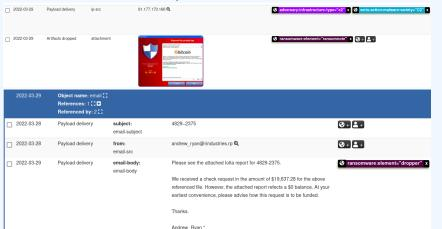
■ Depending on the community, being complete on the contextualization can be useful for metrics and trends

Mapping investigations and cases in MISP
Case study 2: Ransomware
Case study 2: Ransomware.
Contextualizing the data with Taxonomies

Constrained the first sense Assesses

| Constrained to the community, being complete on the constraints and the sense of the

- ► CONTEXTUALIZING THE DATA WITH TAXONOMIES
- Adding tags on attribute level make the role of the data clearer
- Make searches and exports easier



Mapping investigations and cases in MISP

—Case study 2: Ransomware

Case study.2: Ransomware. Contextualizing the data with *Taxonomies*



► CONTEXTUALIZING THE DATA WITH GALAXY CLUSTERS

- Note: Different country / sectors might use different nomemclature
- Suggestions for tagging with Galaxies:
 - ► Malpedia
 - Ransomware
 - ► MITRE Att&ck Pattern
 - ► Preventive Measure

Mapping investigations and cases in MISP -Case study 2: Ransomware Case study.2: Ransomware. Contextualizing the data with Galaxy Clusters

m Note: Different country / sectors might use different

► CONTEXTUALIZING THE DATA WITH GALAXY CLUSTERS

Galaxies Malpedia Q Ransomware Q Attack Pattern Q File and Directory Discovery - T1083 Q \ \equiv \equiv \equiv \q \equiv \q \equiv \equiv \q \equiv \q \equiv \q \equiv \q \equiv \q \q \equiv \q \equiv \q \equiv \q \equiv \q \equiv \q \q \equiv \q \equiv \q \equiv \q \equiv \q \q \equiv \q \q \equiv \q \equiv \q \equiv \q \equiv \q \q \q \equiv \q \equiv \q \q \q \equiv \q \equiv \q \equiv \q \q \ Malicious File - T1204.002 Q ≔ ■ Spear phishing messages with malicious attachments - T1367 Q \ □ ■ G Credentials in Registry - T1552.002 Q I ■ S Asymmetric Cryptography - T1573,002 Q II ■

Mapping investigations and cases in MISP

Case study 2: Ransomware

Case study 2: Ransomware.

Contextualizing the data with Galaxy Clusters

CASE STUDY Z: PARSONNABE

***CONTINUED FOR LOW WITH BACKET CRESTOR

***C

► CONTEXTUALIZING THE DATA WITH GALAXY CLUSTERS

MITRE ATT&CK Matrix

mitre-mobile-attack	mitre-attack mitre-p	pre-attack						0			
Initial access (19 items)	Execution (39 tiens)	Persistence (114 /kms)	Privilege escalation (101 Nexts)	Defense evasion (169 items)	Credential access (SF /firms)	Discovery (42 //ems)	Lateral movement (23 Nems)	Collection (35 ibens)	Command and contro (40 /iems)	ol Exfiltration (17 Nexus)	Impact (26 items)
Cloud Accounts	Malicious File	Registry Run Keys / Startup Folder	Registry Run Keys / Startup Folder	Modify Registry	Credentials in Registry	File and Directory Discovery	Application Access Token	ARP Cache Poisoning	Asymmetric Cryptography	Automated Exhitration	Data Encrypted for Impact
Compromise Hardware Supply Chain	AppleScript	.bash_profile and .bashro	.bash_profile and .bashro	Abuse Elevation Control Mechanism	/etc/passwd and /etc/shadow	Peripheral Device Discovery	Component Object Model and Distributed COM	Adversary-in-the- Middle	Bidirectional Communication	Data Transfer Size Limits	Account Access Removal
Compromise Software Dependencies and Development Tools	At (Linux)	Accessibility Features	Abuse Elevation Control Mechanism	Access Token Manipulation	ARP Cache Poisoning	Account Discovery	Distributed Component Object Model	Archive Collected Data	Standard Encoding	Extitration Over Alternative Protocol	Application Exhaustion Flood
Compromise Software Supply Chain	A1 (Windows)	Account Manipulation	Access Token Manipulation	Application Access Token	AS-REP Roasting	Application Window Discovery	Exploitation of Remote Services	Archive via Custom Method	Web Protocols	Extiliration Over Asymmetric Encrypted Non-C2 Protocol	Application or System Exploitation
Default Accounts	Command and Scripting Interpreter	Active Setup	Accessibility Features	Asynchronous Procedure Call	Adversary-in-the- Middle	Browser Bookmark Discovery	Internal Spearphishing	Archive via Library	Application Layer Protocol	Extiltration Over Bluetooth	Data Destruction
Domain Accounts	Component Object Model	Add Office 365 Global Administrator Role	Active Setup	BITS Jobs	Bash History	Cloud Account	Lateral Tool Transfer	Archive via Utility	Commonly Used Port	Extitration Over C2 Channel	Data Manipulation
Drive-by Compromise	Component Object Model and Distributed COM	Add-ins	AppCert DLLs	Binary Padding	Brute Force	Cloud Groups	Pass the Hash	Audio Capture	Communication Through Removable Media	Extiltration Over Other Network Medium	Detacement
Exploit Public-Facing Application	Container Administration Command	Additional Cloud Credentials	Applinit DLLs	Bootkit	Cached Domain Credentials	Cloud Infrastructure Discovery	Pass the Ticket	Automated Collection	DNS	Extiltration Over Physical Medium	Direct Network Floor
External Remote Services	Container Orchestration Job	AppCert DLLs	Application Shimming	Build Image on Host	Cloud Instance Metadata API	Cloud Service Dashboard	RDP Hijacking	Browser Session Hijacking	DNS Calculation	Extiltration Over Symmetric Encrypted Non-C2 Protocol	Disk Content Wipe
Hardware Additions	Cron	Appinit DLLs	Asynchronous Procedure Gall	Bypass User Account Control	Container API	Cloud Service Discovery	Remote Desktop Protocol	Clipboard Data	Data Encoding	Extitration Over Unencrypted/Obtuscate Non-G2 Protocol	Disk Structure Wipe

Mapping investigations and cases in MISP

Case study 2: Ransomware

Case study 2: Ransomware.

Contextualizing the data with Galaxy Clusters

► MITIGATIONS AND DETECTION

Thanks to the MITRE Att&ck contextualization, we can derive preventive measures from their catalogue.

Iust to name a few

- Mitigations
 - ► Restrict Registry Permissions
 - ► Antivirus/Antimalware
 - ► Network Intrusion Prevention
 - ► Restrict Web-Based Content
 - ► Software Configuration
- Detection
 - ► Application Log
 - ► Command
 - ► Network Traffic
 - ► Process
 - ► Windows Registry

Mapping investigations and cases in MISP

Case study 2: Ransomware

Case study 2: Ransomware

Case study 2: Ransomware

Mitigations

Mitigations

Mitigations

Particular Processing

Indicate the Processing Study

Ind

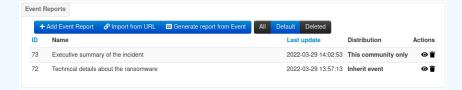
► WRITE-UP WITH AN EVENT REPORT

- Create the *event report* with a concise name
- Example: Executive summary of the case
 - Leave its content empty as it can be edited with more ease in the editor afterward
- Write a summary with
 - Quick chronology
 - ► Written explanation of the steps tooks by the ransomware
 - ▶ Reference to existing attributes or objects whenever possible
 - The special syntax is: @[scope]{uuid}

Mapping investigations and cases in MISP Case study 2: Ransomware Case study 2: Ransomware an event report ► Write-up with

► WRITE-UP WITH AN EVENT REPORT

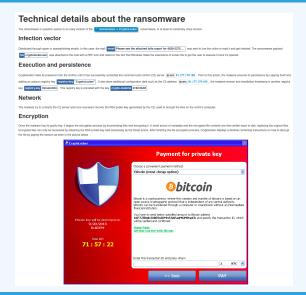
■ We could have one technical report and another report for the incident



Mapping investigations and cases in MISP -Case study 2: Ransomware -Case study 2: Ransomware an event report ► Write-up with



► WRITE-UP WITH AN EVENT REPORT (TECHNICAL)



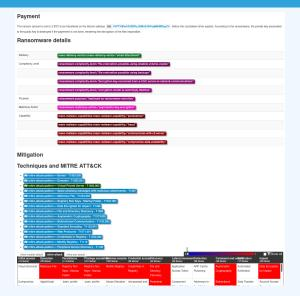
Mapping investigations and cases in MISP Case study 2: Ransomware



Technical details about the ransomware

-Case study 2: Ransomware an event report (technical) ► Write-up with

► WRITE-UP WITH AN EVENT REPORT (TECHNICAL)



Mapping investigations and cases in MISP

Case study 2: Ransomware

Case study 2: Ransomware
an event report (technical)

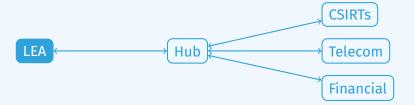
Write-up with



► REVIEW THE DISTRIBUTION LEVEL AND PUBLISH

In our case, we consider the following MISP network topology

- The current instance is owned and managed by a LEA
- The current instance is connected to a central MISP instance acting as a "Hub"
- The "Hub" is connected to various other MISP instances such as other LEAs, CSIRTs, Financial and telecom institutions

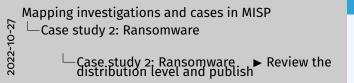


Mapping investigations and cases in MISP Case study 2: Ransomware 2022 Case study 2: Ransomware. ► Review the distribution level and publish

► REVIEW THE DISTRIBUTION LEVEL AND PUBLISH

- binary file: All communities
- C2 ip & geolocation: All communities
- crypto-material & registry-keys: **All communities**
- person: All communities
 - ► Even though Andrew Ryan could be a victim due to impersonation, it's very likely that it's a fake name
 - ► The email address andrew_ryan@rindustries.rp should be considered as an IoC

→ Publish the event!



ASE STUDY 2: RANSOMWARE

REVIEW THE DISTRIBUTION LEVEL AND PUBLISH

- 2 ip & geolocation: All communities
- m crypto-material & registry-keys: All commu
- person: All communities
 ► Even though Andrew Ryan could be a victim duinpersonation, it's very likely that it's a fake name.

→ Publish the event!